

MultiPlus-II Inverter/Charger

230 V

► Victron online product page

https://ve3.nl/6H



A MultiPlus, plus ESS (Energy Storage System) functionality

The MultiPlus-II is a multifunctional inverter/charger with all the features of the MultiPlus, plus an external current sensor option which extends the PowerControl and PowerAssist function to 50A resp. 100A. The MultiPlus-II is ideally suited for professional marine, yachting, vehicle and land based off-grid applications. It also has built-in anti-islanding functionality, and an increasingly long list of country approvals for ESS application. Several system configurations are possible. For more detailed information see the ESS Design and configuration manual.

PowerControl and PowerAssist - Boosting the capacity of the grid or a generator

A maximum grid or generator current can be set. The MultiPlus-II will then take account of other AC loads and use whatever is extra for battery charging, thus preventing the generator or grid from being overloaded (PowerControl function).

PowerAssist takes the principle of PowerControl to a further dimension. Where peak power is so often required only for a limited period, the MultiPlus-II will compensate insufficient generator, shore or grid power with power from the battery. When the load reduces, the spare power is used to recharge the battery.

Solar energy: AC power available even during a grid failure

The MultiPlus-II can be used in off grid as well as grid connected PV and other alternative energy systems. It is compatible with both solar charger controllers and grid-tie inverters.

Two AC Outputs

The main output has no break functionality. The MultiPlus-II takes over the supply to the connected loads in the event of a grid failure or when shore/generator power is disconnected. This happens so fast (less than 20 milliseconds) that computers and other electronic equipment will continue to operate without disruption.

The second output is live only when AC is available on the input of the MultiPlus-II. Loads that should not discharge the battery, like a water heater for example, can be connected to this output.

Virtually unlimited power thanks to parallel (not for the 8k and 10k models) and three phase operation

Up to 6 Multis can operate in parallel to achieve higher power output. Six 48/5000/70 units, for example, will provide 25 kW / 30 kVA output power with 420 Amps charging capacity.

In addition to parallel connection, three units of the same model can be configured for three phase output. But that's not all: up to 6 sets of three units can be parallel connected for a 75 kW / 90 kVA inverter and more than 1200 Amps charging capacity.

On-site system configuring, monitoring and control

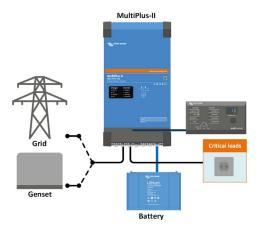
Settings can be changed in a matter of minutes with VEConfigure software (computer or laptop and MK3-USB interface needed).

Several monitoring and control options are available: Cerbo GX, Color Control GX, Venus GX, Octo GX, CANvu GX, laptop, computer, Bluetooth (with the optional VE.Bus Smart dongle), Battery Monitor, Digital Multi Control Panel.

Remote configuring and monitoring

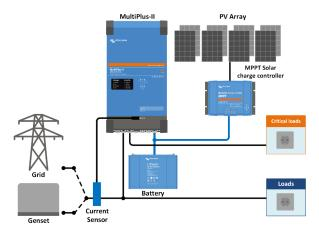
Install a Cerbo GX or other GX product to connect to the internet.

Operational data can be stored and displayed on our VRM (Victron Remote Management) website, free of charge. When connected to the internet, systems can be accessed remotely, and settings can be changed.



Standard marine, mobile or off-grid application

Loads that should shut down when AC input power is not available can be connected to a second output (not shown). These loads will be taken into account by the PowerControl and PowerAssist function in order to limit AC input current to a safe value when AC power is available.



Grid parallel topology with MPPT solar charge controller The MultiPlus-II will use data from the external AC current sensor (must be ordered separately) or power meter to optimise selfconsumption and, if required, to prevent grid feed. In case of a power outage, the MultiPlus-II will continue to supply the critical loads





GX Touch 50 and Cerbo GX

Provides intuitive system control and monitoring Besides system monitoring and control the Cerbo GX enables access to our free remote monitoring website: the VRM Online Portal



VRM Portal

Our free remote monitoring website (VRM) will display all your system data in a comprehensive graphical format. System settings can be changed remotely via the portal. Alarms can be received by e-mail.



VRM app Monitor and manage your Victron Energy system from your smart phone and tablet. Available for both iOS and Android.



VE.Bus Smart Dongle Measures battery voltage and temperature and allows monitoring and control with a smart phone or other Bluetooth enabled device.

MultiPlus-II 230V	12/3000/120-32 24/3000/70-32	24/5000/120-50	48/8000/110	48/10000/140		
	48/3000/35-32	48/5000/70-50	-100	-100		
PowerControl & PowerAssist		Ye	es			
Transfer switch	32 A	50 A	100 A	100 A		
Maximum AC input current	32 A	50 A	100 A	100 A		
	INVER	TER				
DC Input voltage range	12V - 9	9,5–17 V 24V -	19–33V 48V – 38	8-66 V		
Output	Output volta	ge: 230 VAC ± 2%	Frequency: 50 H	Iz ± 0,1% (1)		
Cont. output power at 25°C (3)	3000 VA	5000 VA	8000 VA	10000 VA		
Cont. output power at 25°C	2400 W	4000 W	6400 W	8000 W		
Cont. output power at 40°C	2200 W	3700 W	5500 W	7000 W		
Cont. output power at 65°C	1700 W	3000 W	4000 W	6000 W		
Maximum apparent feed-in power	3000 VA	5000 VA	8000 VA	10000 VA		
Peak power	5500 W	9000 W	15000 W	18000 W		
Maximum efficiency	93%/94%/95%	96%	95%	96%		
Zero load power	13 / 13 / 11 W	18 W	29 W	38 W		
Zero load power in AES mode	9/9/7W	12 W	19 W	27 W		
Zero load power in Search mode	3/3/2W	2 W	3 W	4 W		
	CHAR					
AC Input	Input voltage range: 187-265 VAC					
•	Input frequency: 45 – 65 Hz					
Charge voltage 'absorption'	14,4 / 28,8 / 57,6 V					
Charge voltage 'float'	13,8 / 27,6 / 55,2 V 13,2 / 26,4 / 52,8 V					
Storage mode	100 /70 / 05 1					
Max. battery charge current (4)	120 /70 / 35 A	120 / 70 A	110 A	140 A		
Battery temperature sensor			es			
A 111	GENE			=0.4.)		
Auxiliary output External AC current sensor	Yes ((32A)	Yes (50A)		
(optional)	50A or 100A					
Programmable relay (5)	Yes					
Protection (2)	a – g					
VE.Bus communication port	For parallel (not for 8k and 10k models) and three phase operation,					
	remote monitoring and system integration					
General purpose com. port	Yes, 2x					
Remote on-off	Yes					
Operating temperature range	-40 to +65°C (fan assisted cooling) max 95%					
Humidity (non-condensing)	ENCLOSURE					
Material & Colour	ENCLU		PAL 5012			
Protection category	Steel, blue RAL 5012 IP22					
Frotection category	Four M8 holts (2 plus and 2 minu					
Battery-connection	M8 k	oolts	conne			
230 V AC-connection	Screw terminals	13 mm² (6 AWG)	Bolts M6	Bolts M6		
Weight	19 kg	30 kg	42 kg	49 kg		
Treight	546 x 275 x 147		12 Kg	15 Kg		
Dimensions (hxwxd) mm	499 x 268 x 141	607 x 330 x 149 565 x 320 x 149	642 x 363 x 206	677 x 363 x 206		
	499 x 268 x 141					
	STAND					
Safety	EN-IEC 60335-1, EN-IEC 60335-2-29, EN-IEC 62109-1, EN-IEC 62109-2					
	EN 55014-1, EN 55014-2					
	Emission, Immunity EN-IEC 61000-3-2, EN-IEC 61000-3-3					
Emission, Immunity			IEC 61000-6-1, IEC 61000-6-2, IEC 61000-6-3			
· · ·						
Uninterruptible power supply	Plea	ase consult the cert	ificates on our web	site.		
Uninterruptible power supply Anti-islanding	Plea Plea	ase consult the cert ase consult the cert	ificates on our web	site.		
Uninterruptible power supply Anti-islanding 1) Can be adjusted to 60 Hz	Plea Plea 3) Non-linear load, c	ase consult the cert ase consult the cert	ificates on our web	site.		
Uninterruptible power supply Anti-islanding 1) Can be adjusted to 60 Hz 2) Protection key:	Plea Plea 3) Non-linear load, c 4) At 25°C ambient	ase consult the cert ase consult the cert rest factor 3:1	ificates on our web ificates on our web	site. site.		
Uninterruptible power supply Anti-islanding 1) Can be adjusted to 60 Hz	Plea Plea 3) Non-linear load, c 4) At 25°C ambient 5) Programmable re	ase consult the cert ase consult the cert	ificates on our web ificates on our web or general alarm, DC ur	site. site. Ider voltage or		



Connection Area MultiPlus-II 3k



e) temperature too high f) 230 VAC on inverter output g) input voltage ripple too high

Current sensor 100A:50mA To implement PowerControl and PowerAssist and to optimize selfconsumption with external current sensing. Maximum current: 50A resp. 100A. Length of connection cable: 1 m.



Digital Multi Control Panel A convenient and low-cost solution for remote monitoring, with a rotary knob to set PowerControl and PowerAssist levels.



SISTEME "OFF GRID" CONFIGURABILE

PVBM1048--MultiPlus-II 48/1000W

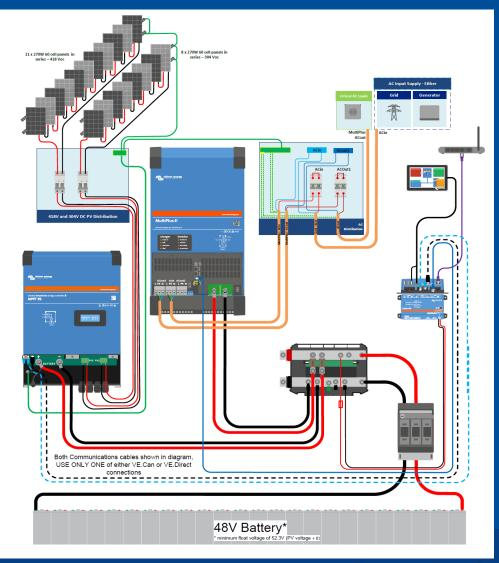


PVBC450200 SmartSolar MPPT RS 450/200-Tr, 4 MPPT



PVBE0140— Cerbo GX







Get Ready. Get Schrack.