**General data** 



SIRIUS ACT pushbuttons and indicator lights

### SIRIUS ACT – commanding and signaling

SIRIUS ACT is a modular system of pushbuttons and indicator lights for front plate mounting and rear-mounted electrical modules.

Extensive portfolio

Overview

- Customized variants, e.g. special tumbler arrangements, labeling, equipped enclosures
- Communication-enabled thanks to direct interfacing to AS-Interface, IO-Link or PROFINET

Diverse possible applications

- National and international approvals
- · Many trade approvals
- · Short delivery times thanks to global availability

Standards

- IEC 60947-1, EN 60947-1
- IEC 60947-5-1, EN 60947-5-1
- IEC 60947-5-5, EN 60947-5-5 for EMERGENCY STOP devices

#### More information

Home page, see www.siemens.com/sirius-act

Industry Mall, see www.siemens.com/product?3SU1

Configurator, see www.siemens.com/sirius-act/configurator

Conversion tool, see www.siemens.com/sirius/conversion-tool

Manual, see https://support.industry.siemens.com/cs/ww/en/view/107542462

#### Configurator



- Fast, simple selection by intuitive navigation through clearlyorganized menus using drag & drop
- Image preview of selected components
- Inscription of pushbuttons and labeling plates using the interactive inscription tool
- Once created, a configuration can be ordered as often as required using the customer-specific article number and the CIN (Configuration Identification Number)
- Everything at a glance: Product data sheets, certificates, dimensional drawings, list prices, inscription tool

## General data

# Benefits

### Design



SIRIUS ACT is available in four design lines.

### Ruggedness



• Degree of protection IP66, IP67, IP69 (IP69K)

IP66						
6 = Protection against the ingress of dust	6 = Protection against powerful splashwater					
IP67						
IP	67					

IP69 (IP69K)

6 = Protection against the ingress of dust

9/9K = Protection against water in high-pressure cleaning (approx. 80 bar) and high water jet temperatures (approx. 80°C)

- Service life of 100 000 hours thanks to use of LEDs.
- Media resistance (chemicals) thanks to solid stainless steel and high-grade plastics
- Mechanical endurance of 10 x 10<sup>6</sup> switching cycles
- · Suitable for use in extreme environments
- · Reliable, friction-locked fixing with just one screw
- Design stability according to use
- Simple geometry for mounting holes

#### Communication



- Direct connection of the enclosure to AS-Interface or IO-Link
- Direct connection in the control cabinet to PROFINET, IO-Link or AS-Interface
- Can be integrated easily via the TIA Portal

## Easy handling

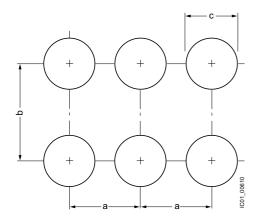


- Self-holding function of the actuator when mounting
- Twist prevention integrated into patented holder design
- Stackable contact modules
- · Self-explanatory and fast installation using one hand
- Components can be mounted with holder removed
- · No special tools required, simple size 2 screwdriver (cross-tip DIN ISO 87641PZD1, flat-head DIN ISO 2380-1 A/B 1x4.5) is sufficient

22 mm plastic, plastic with metal front ring, metal for front plate thickness 1 ... 6 mm

30 mm, metal, matte for front plate thickness 1 ... 4 mm

#### Mounting dimensions



### Versions

SIRIUS ACT is a modular system of pushbuttons and indicator lights with which customized variants can be configured flexibly.

One command point comprises:

- An actuating or signaling element in front of the control panel
- A holder for securing behind the control panel
- Up to six contact modules and/or one LED module (mounted onto the holder), single-pole contacts can be stacked
- A comprehensive range of accessories for inscription/marking

### Complete units

Complete units made up of an actuating or signaling element, holder and contact modules and/or LED modules are offered for the most frequent application cases. The electrical parts are integrated and only have to be wired.


### Compact units

3-slot holder

4-slot holder

3-slot holder

Signaling devices, sensor switches, pushbuttons with extended stroke and potentiometers are available as compact units. The electronic circuitry is already integrated in these devices, i.e. it is not necessary to snap on a contact or LED module.



Complete units	Pages	Compact units	Pages
Plastic, black	13/18	Plastic, black	13/25
Plastic with metal front ring, matte	13/39	Plastic with metal front ring, matte	13/46
Metal, shiny	13/59	Metal, shiny	13/64

### General data

С

mm

22.3+0.4

22.3+0.4

30.5+0.5

Minimum clearance b

mm

40

40

45

а

mm

30


40

40

m

## General data

Actuating and signaling elements



Actuating and signaling elements			Modu	Pages	
1	Pushbuttons, illuminated pushbuttons	13/18	(15)	Contact modules	13/85
2	Mushroom pushbuttons	13/20	16	LED modules	13/87
3	Selector switches	13/42	17	AS-Interface modules	13/89
(4) (5) (6) (7)	Key-operated switches, coordinate switches, potentiometers, indicator lights	13/43	Enclo	- osures	Pages
89	EMERGENCY STOP mushroom pushbuttons, backing plates	13/20	18	Enclosures	13/91
10(11)	ID key-operated switches with ID key, electronic modules	13/37	Modu	lles for base mounting	Pages
12	Twin pushbuttons, label holders, labeling plates	13/29	(19)	Contact modules	13/99
Holders and labels Pa			20	LED modules	13/99
13	Label holders, labeling plates	13/104	21	IO-Link modules	13/102
14)	Holder	13/104	(22)	AS-Interface modules	13/102

System overview of SIRIUS ACT pushbuttons and indicator lights from the plastic design line. Pushbuttons and indicator lights available in 4 design lines.

# SIRIUS ACT Pushbuttons and Indicator Lights Actuators and Indicators, 22 mm, Round, Plastic, Black

Complete Units

Selector switches

Selection and orderi											
	Operating Color principle		Number of			SD	Screw terminals	Ð	PU (UNIT, SET, M)	PS*	PG
		Supply voltage for light source	Contact modules	NO contacts	NC contacts						
						d	Article No.	Price per PU			
lector switches											
	Short black actu can be illuminat		positions	s,							
	Latching, 90° O I	White	1 2	1 1	0 1		3SU1100-2BF60-1BA0 3SU1100-2BF60-1MA0		1 1	1 unit 1 unit	41J 41J
		White 110 V	1	1	0	5	3SU1103-2BF60-1BA0		1	1 unit	41J
	Short black actu	ator, 3 switch	positions	, can be il	lluminated	l					
1100-2BF60-1BA0	Momentary contact, 2x45°, reset from right + left	White	2	2	0	•	3SU1100-2BM60-1NA0		1	1 unit	41J
		14/1-11									
	Latching, 2x45°	White	2	2	0		3SU1100-2BL60-1NA0		1	1 unit	41J
	Short black actu	ator, 2 switch	positions	s, can be il	lluminated	l	Spring-type terminals				
	Latching, 90° O	White	1 2	1 1	0 1	5 5	3SU1100-2BF60-3BA0 3SU1100-2BF60-3MA0		1 1	1 unit 1 unit	41J 41J
	Short black actu	ator, 3 switch	positions	, can be il	lluminated	l					
	Momentary contact, 2x45°, reset from right + left O	White	2	2	0	5	3SU1100-2BM60-3NA0		1	1 unit	41J
1100-2BL60-1NA0											
	Latching, 2x45°	White	2	2	0	5	3SU1100-2BL60-3NA0		1	1 unit	41J